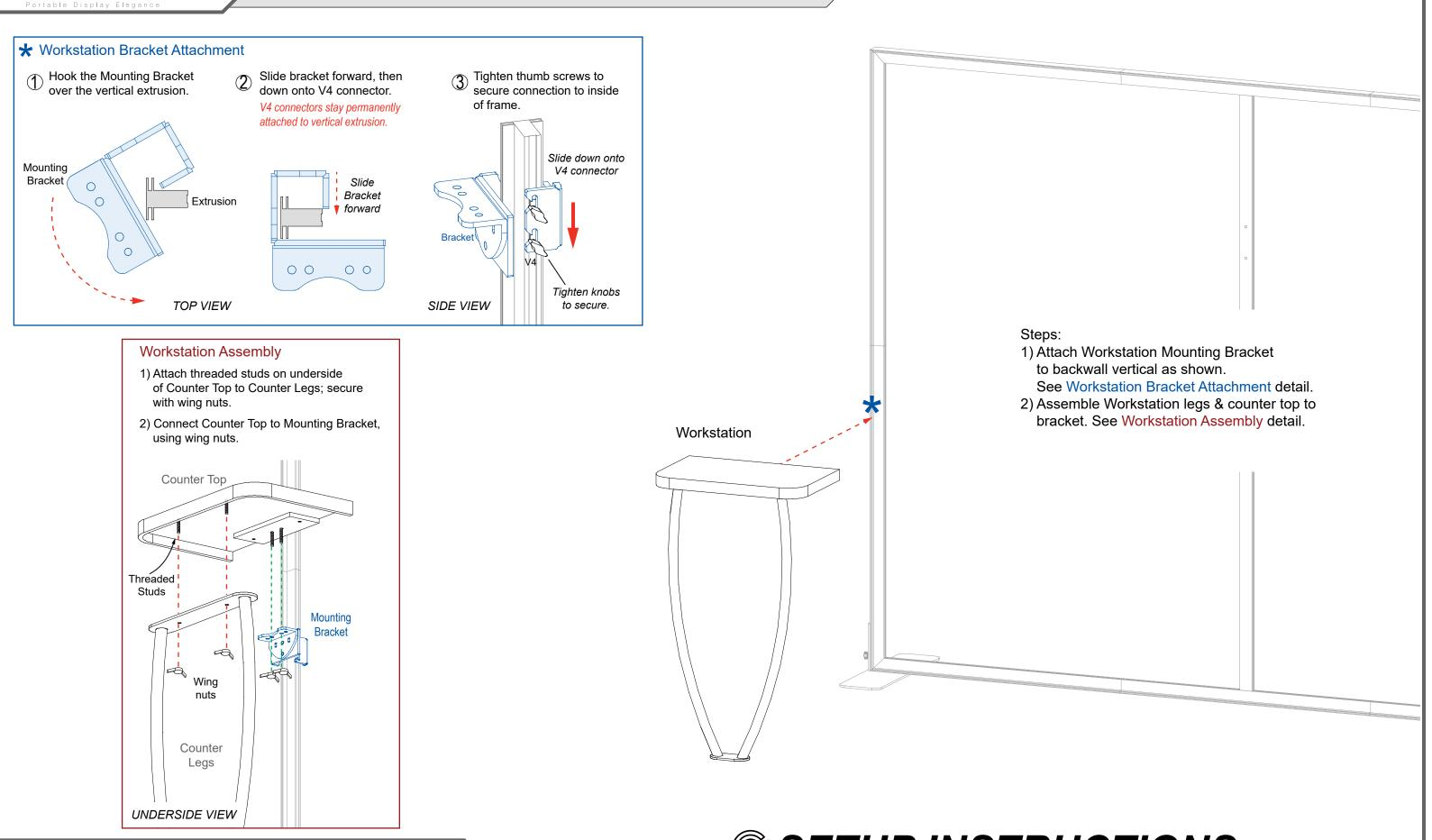


© 2020

Symphony SYM-400 Portable Counter



www.classicexhibits.com



General Information


General Setup Instructions

© 2020

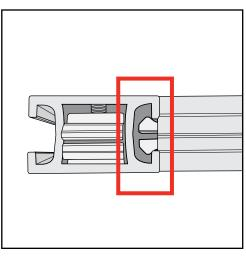
- Read entire setup instruction manual prior to unpacking parts and pieces.
- The setup instructions are created specifically for this configuration.
- Setup instructions are laid out sequentially in steps, including exploded views with detailed explanation for assembly.

Cleaning & Packing

- For Cleaning Metal, Plex, & Laminate Parts: Use a **MILD NON-ABRASIVE** cleanser and soft cloth/paper towel to clean all surfaces.
- Keep exhibit components away from heat and prolonged sun exposure.
 Heat and UV exposure will warp and fade components.
- Retain all provided Packing Materials. All provided packing materials are for ease of repacking & component protection.



Part Identification - Numbering



Engaged Lock

Disassembly

- For loss prevention, keep all knobs & connectors attached to extrusions during disassembly.







DO NOT USE POWER TOOLS

ALL CONNECTIONS MUST BE TIGHTLY SECURED